THE LEGALIZATION OF MARIJUANA IN COLORADO THE IMPACT

# Volume 3 Preview 2015



Rocky Mountain High Intensity Drug Trafficking Area www.mhidta.org

#### THIS PAGE INTENTIONALLY LEFT BLANK

# **Table of Contents**

### Introduction

Purpose	1
Preface	

### **SECTION 1: Impaired Driving**

Definitions	.3
Findings	.3
Data	
Colorado State Patrol Number of DUIDs, 2014	.4
Denver Police Department Number of DUIDs Involving Marijuana	.5
Aurora Police Department Number of DUIDs, 2014	.6
Larimer County Sheriff's Office Percent of DUIDs Involving Marijuana	.6
Number of DUI Admissions to Arapahoe House with Marijuana as a	
Self-Reported Drug of Choice	.7
Cannabinoid Screens Positive for THC	.8
Positive THC 2ng/mL or Higher (Percent of Positive Screens with THC Confirmed)	.8

### SECTION 2: Youth Marijuana Use

Findings	9
Data	10
Colorado Average Past Month Use of Marijuana Ages 12 to 17 Years	10
Past Month Usage by 12 to 17-Year-Olds, 2013	11
Average Past Month Use by 12 to 17-Year-Olds, 2013	12
Youth (Ages 12 to 17 Years) Past Month Marijuana Use National vs. Colorado	12
Drug-Related Suspensions/Expulsions	13
Average Drug-Related Suspensions/Expulsions	13
Percentage of Total Suspensions in Colorado from 2004-2014 School Years	14
Percentage of Total Expulsions in Colorado from 2004-2014 School Years	14
Percentage of Total Referrals to Law Enforcement in Colorado from 2004-2014	
School Years	15
State of Colorado Probation Average Percent Positive THC Urinalyses	
Ages 12 to 17 Years	15

### SECTION 3: Adult Marijuana Use

Findings (College Age)	.17
Data	.17

Average Past Month Use of Marijuana College Age (18 to 25-Years-Old)	17
College Age (18 to 25-Years-Old) Past Month Marijuana Use	
State of Colorado Probation Number of Positive THC Urinalyses Ages	
18 to 25 Years	
Findings (Adults)	19
Data	19
Average Past Month Use of Marijuana Adults (Age 26+)	19
Adult (Age 26+) Past Month Marijuana Use	20
State of Colorado Probation Number of Positive THC Urinalyses Ages 26+	20

### SECTION 4: Emergency Room and Hospital Marijuana-Related Admissions

Findings	21
Data	21
Emergency Department Rates Per 100,000 Marijuana-Related, 2011-2013	22
Rates of Emergency Department (ED) Visits with Possible Marijuana Exposures,	
Diagnoses, or Billing Codes per 100,000 ED Visits by Year in Colorado	23
Rates of Emergency (ED) Visits with Possible Marijuana Exposures, Diagnoses,	
or Billing Codes in the First Three Diagnosis Codes per 100,000 ED Visits by	
Year in Colorado	24
Hospital Discharge Rates Per 100,000 Marijuana-Related, 2007-2013	25
Rates of Hospitalization (HD) Visits with Possible Marijuana Exposures,	
Diagnoses, or Billing Codes per 100,000 HD Visits by Year in Colorado	26
Rates of Hospitalization (HD) Visits with Possible Marijuana Exposures,	
Diagnoses or Billing Codes in the First Three Diagnosis Codes per 100,000 HD	
Visits by Year in Colorado	27
Marijuana Ingestion Among Children Under 12 Years-of-Age	28

### SECTION 5: Marijuana-Related Exposure

Findings	29
Data	29
Number of Exposures Reported for Marijuana Only	29
Marijuana-Related Exposures Children Ages 0 to 5	30
Average Percent of Marijuana Exposures Ages 0 to 5	
Number of Marijuana-Related Exposures, by Age Range	31
Number of THC-Infused Edible Exposures	31

### **SECTION 6: Treatment**

(NOTE: The most current data is not available.)
---

### SECTION 7: Diversion of Colorado Marijuana

Definitions	35
Findings	35
Data	36
Colorado Marijuana Interdiction Seizures	36
Average Pounds of Colorado Marijuana from Interdiction Seizures	37
States to Which Colorado Marijuana Was Destined (2014)	38
Top Three Cities of Marijuana Origin	38

### **SECTION 8: Diversion by Parcel**

Findings	39
Data	39
Parcels Containing Marijuana Mailed from Colorado to Another State	
Pounds of Colorado Marijuana Seized by the U.S. Postal Inspection Service	40

### **SECTION 9: THC Extraction Labs**

Findings	41
Data	
THC Extraction Lab Explosions	41
THC Extraction Lab Explosion Injuries	
1	

### **SECTION 10: Related Data**

Polling	50
September 2014 Suffolk University/USA Today Poll Colorado	
October 2014 Gallup Poll	50
October 2014 Pew Research Center Poll	50

# Introduction

#### Purpose

In August 2014, Rocky Mountain HIDTA published *The Legalization of Marijuana in Colorado: The Impact Volume 2.* The purpose of that report was to document the impact of Colorado legalizing marijuana for medical and recreational use. This dramatic change in drug policy provides an opportunity to gather and examine factual data on the results of marijuana legalization. The report allows citizens and policymakers to make an informed decision on this important issue.

Rocky Mountain HIDTA intends to publish *Volume 3* in late summer of 2015. However, based on numerous inquiries from community leaders, government officials, drug policy experts, media and citizens Rocky Mountain HIDTA elected to publish a preview of the most updated data available. This information will be included in *Volume 3*.

#### Preface

*Volume 3 Preview 2015* will be formatted using the same ten sections used in *Volume* 2. It is important to note that, for purposes of the debate on legalizing marijuana in Colorado, there are three distinct timeframes to consider. Those are: The early medical marijuana era (2000 – 2008), the medical marijuana commercialization era (2009 – current) and the recreational marijuana era (2013 – current).

- <u>2000 2008</u>: In November 2000, Colorado voters passed Amendment 20 which permitted a qualifying patient and/or caregiver of a patient to possess up to 2 ounces of marijuana and grow 6 marijuana plants for medical purposes. During that time there were between 1,000 and 4,800 medical marijuana cardholders and no known dispensaries operating in the state.
- <u>2009 Current:</u> Beginning in 2009 due to a number of events, marijuana became *de facto* legalized through the commercialization of the medical marijuana industry. By the end of 2012, there were over 100,000 medical marijuana

cardholders and 500 licensed dispensaries operating in Colorado. There were also licensed cultivation operations and edible manufacturers.

• <u>2013 – Current:</u> In November 2012, Colorado voters passed Constitutional Amendment 64 which legalized marijuana for recreational purposes for anyone over the age of 21. The amendment also allowed for licensed marijuana retail stores, cultivation operations and edible manufacturers.

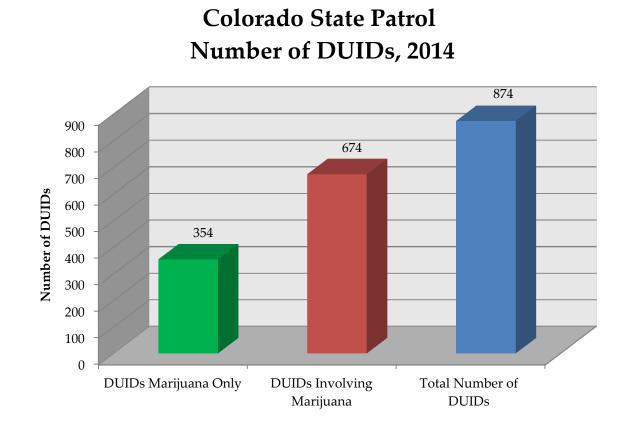
# **SECTION 1: Impaired Driving**

#### Definitions

**DUID: Driving Under the Influence of Drugs** (DUID) which can include alcohol in combination with drugs. This is an important measurement since the driver's ability to operate a vehicle was sufficiently impaired that it brought his or her driving to the attention of law enforcement. Not only the erratic driving but the subsequent evidence that the subject was under the influence of marijuana confirms the causation factor. Traffic fatalities related to marijuana will be addressed in *Volume 3*. The 2014 toxicology results are still being compiled.

#### **Findings**

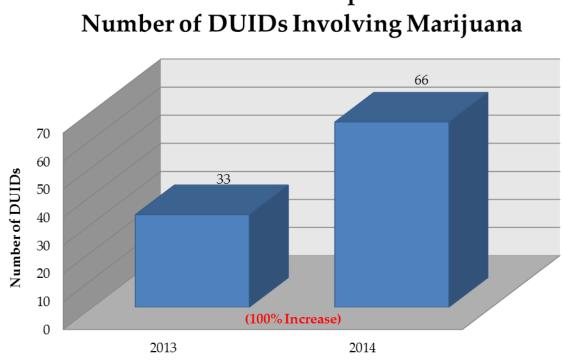
- Impaired driving related to marijuana is increasing.
- Statewide data is limited.



"MARIJUANA CITATIONS DEFINED AS ANY CITATION WHERE CONTACT WAS CITED FOR DRIVING UNDER THE INFLUENCE (DUI) OR DRIVING WHILE ABILITY IMPAIRED (DWAI) AND MARIJUANA INFORMATION WAS FILLED OUT ON TRAFFIC STOP FORM INDICATING MARIJUANA & ALCOHOL, MARIJUANA & OTHER CONTROLLED SUBSTANCES, OR MARIJUANA ONLY PRESENT BASED ON OFFICER OPINION ONLY (NO TOXICOLOGICAL CONFIRMATION)." - COLORADO STATE PATROL

NOTE: 77 PERCENT OF TOTAL DUIDS INVOLVED MARIJUANA 41 PERCENT OF TOTAL DUIDS INVOLVED MARIJUANA ONLY

SOURCE: Colorado State Patrol, CSP Citations for Drug Impairment by Drug Type

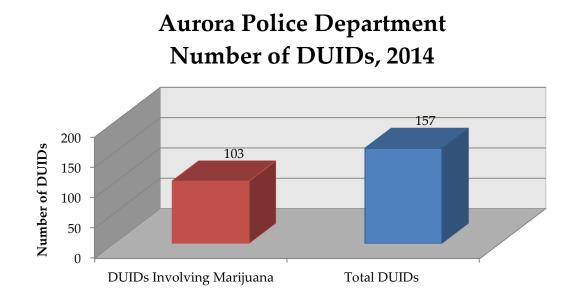


# **Denver Police Department**

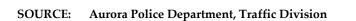
NOTE: THE NUMBER OF DUID ARRESTS IS NOT REFLECTIVE OF THE TOTAL NUMBER OF PEOPLE ARRESTED FOR DRIVING UNDER THE INFLUENCE WHO ARE INTOXICATED ON NON-ALCOHOL SUBSTANCES. IF SOMEONE IS DRIVING BOTH INTOXICATED ON ALCOHOL AND INTOXICATED ON ANY OTHER DRUG (INCLUDING MARIJUANA), ALCOHOL IS ALMOST ALWAYS THE ONLY INTOXICANT TESTED FOR. A DRIVER WHO TESTS OVER THE LEGAL LIMIT FOR ALCOHOL WILL BE CHARGED WITH DUI, EVEN IF HE OR SHE IS POSITIVE FOR OTHER DRUGS. HOWEVER, WHETHER OR NOT HE OR SHE IS POSITIVE FOR OTHER DRUGS WILL REMAIN UNKNOWN BECAUSE OTHER DRUGS ARE NOT OFTEN TESTED FOR. \*THE NUMBER OF DUID ARRESTS IN WHICH MARIJUANA WAS MENTIONED REFLECTS

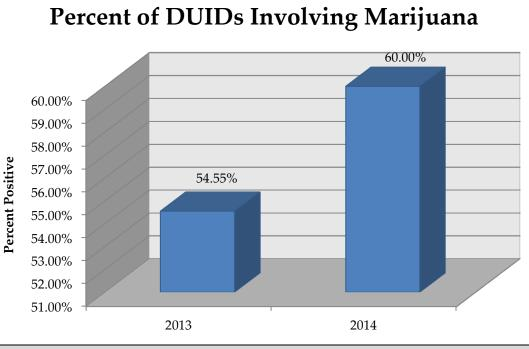
ANY DUID ARREST WHERE POSSIBLE MARIJUANA INTOXICATION IS MENTIONED BY THE OFFICER IN THE REPORT AND IS NOT NECESSARILY INDICATIVE OF LEGAL **INTOXICATION.** 

SOURCE: Denver Police Department, Traffic Investigations Bureau via Data Analysis Unit



## **NOTE:** 66 PERCENT OF TOTAL DUIDS INVOLVED MARIJUANA



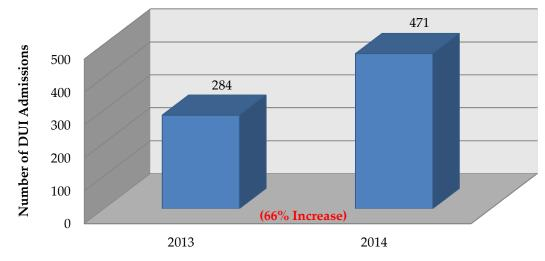


## Larimer County Sheriff's Office Percent of DUIDs Involving Marijuana

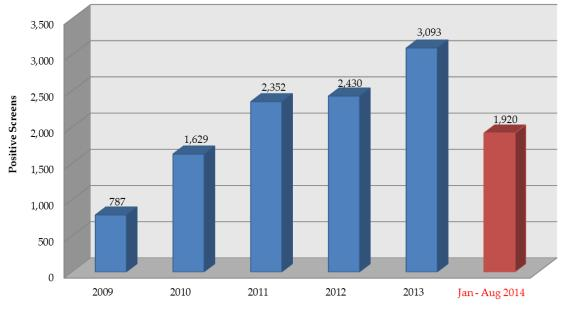
**NOTE: PERCENT OF ALL DUID BLOOD SAMPLES SUBMITTED FOR DRUG TESTING.** 

SOURCE: Larimer County Sheriff's Office, Records Unit

## Number of DUI Admissions to Arapahoe House with Marijuana as a Self-Reported Drug of Choice

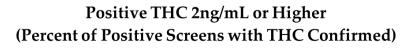


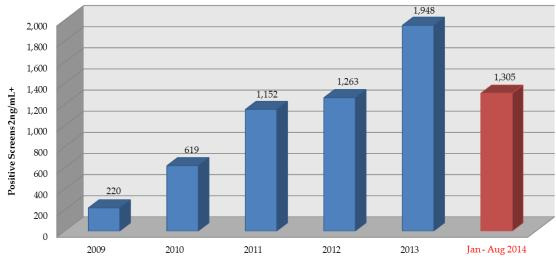
SOURCE: Arapahoe House, Public Communications Office



**Cannabinoid Screens Positive for THC** 

SOURCE: ChemaTox Laboratory, Inc.





SOURCE: ChemaTox Laboratory, Inc.

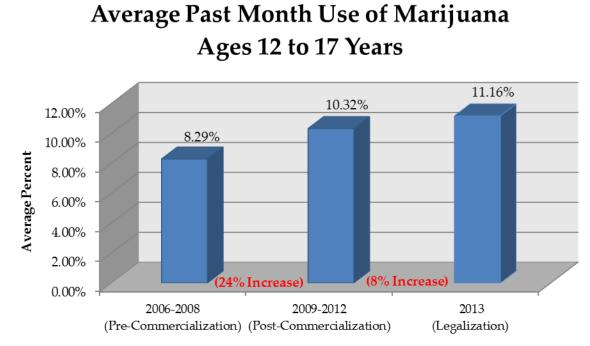
#### NOTE: THE ABOVE GRAPHS INCLUDE DATA FROM CHEMATOX LABORATORY WHICH WAS MERGED WITH DATA SUPPLIED BY COLORADO DEPARTMENT OF PUBLIC HEALTH AND ENVIRONMENT - TOXICOLOGY LABORATORY. THE VAST MAJORITY OF THE SCREENS ARE DUID SUBMISSIONS FROM COLORADO LAW ENFORCEMENT.

# SECTION 2: Youth Marijuana Use

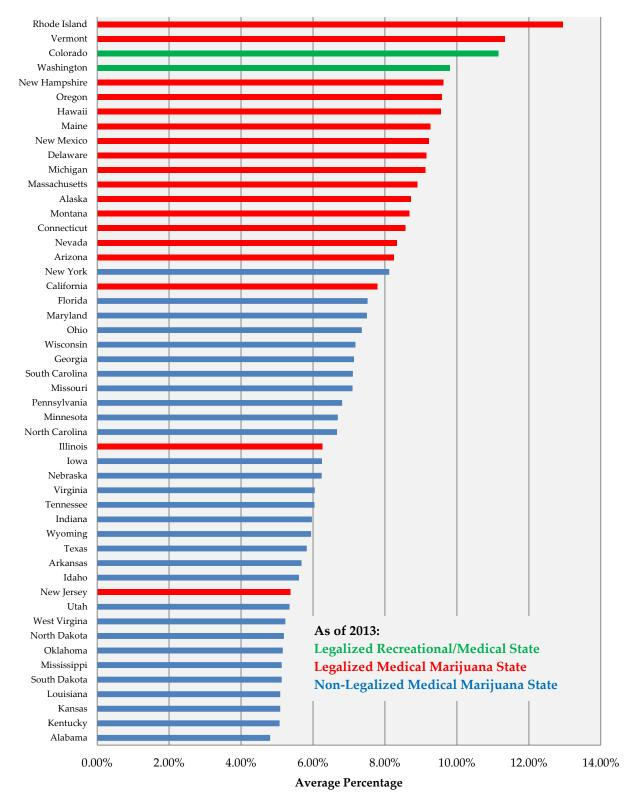
#### **Findings**

- Youth (ages 12 to 17 years) Past Month Marijuana Use, 2013
  - National average for youth was 7.15 percent
  - Colorado average for youth was <u>11.16</u> percent
    - Colorado was ranked <u>3<sup>rd</sup></u> in the nation for current marijuana use among youth (<u>56.08</u> percent higher than the national average)
      - In 2006, Colorado ranked <u>14<sup>th</sup></u> in the nation for current marijuana use among youth
- In just one year when Colorado legalized marijuana (2013), past month marijuana use among those ages 12 to 17 years increased <u>6.6</u> percent

Data

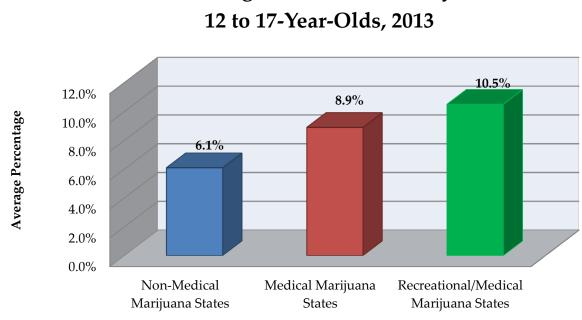


SOURCE: SAMHSA.gov, National Survey on Drug Use and Health 2012 and 2013



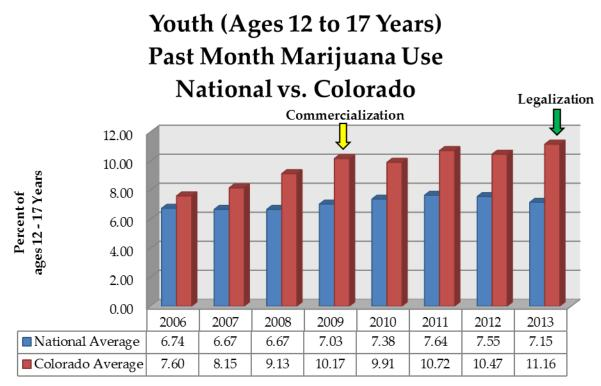
### Past Month Usage by 12 to 17-Year-Olds, 2013

SOURCE: SAMHSA.gov, National Survey on Drug Use and Health 2012 and 2013



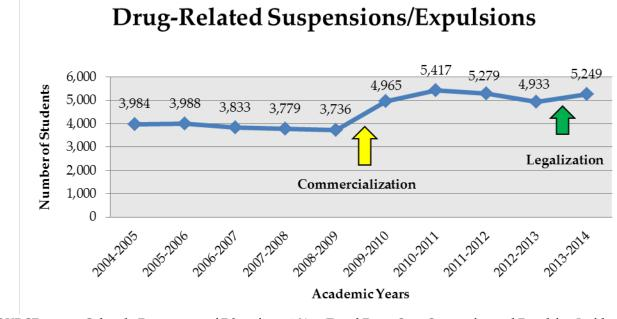
# Average Past Month Use by

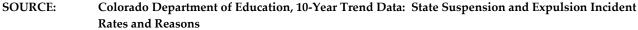
SOURCE: SAMHSA.gov, National Survey on Drug Use and Health 2012 and 2013

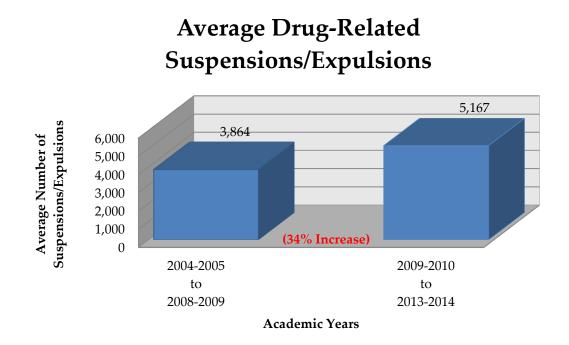


#### SOURCE:

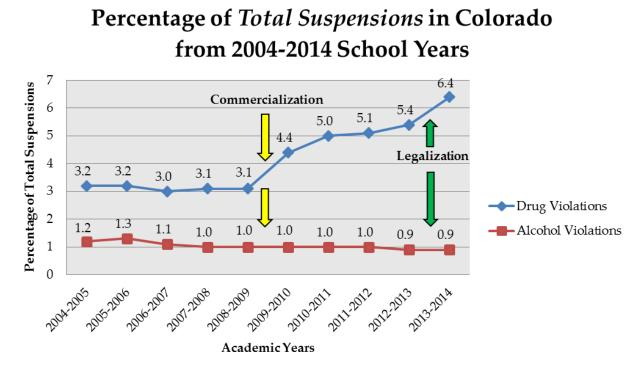
SAMHSA.gov, National Survey on Drug Use and Health, 2006-2013





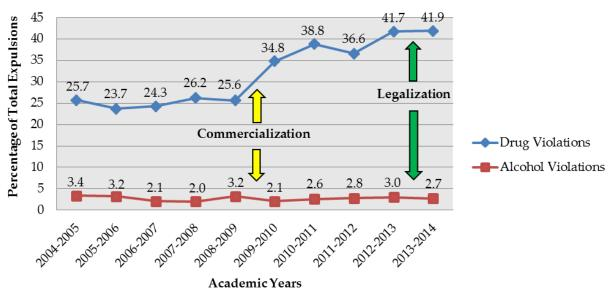


SOURCE: Colorado Department of Education, 10-Year Trend Data: State Suspension and Expulsion Incident Rates and Reasons

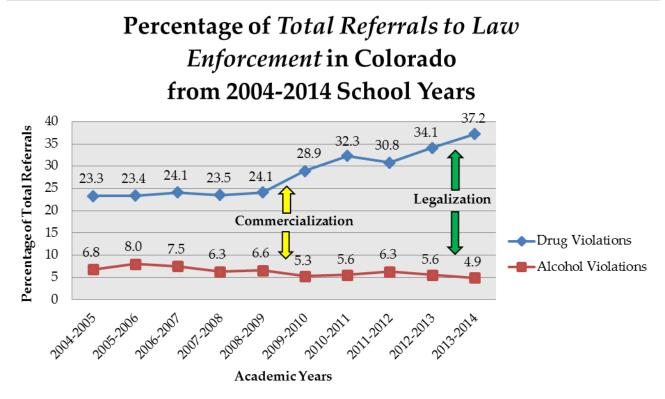


SOURCE: Colorado Department of Education, 10-Year Trend Data: State Suspension and Expulsion Incident Rates and Reasons

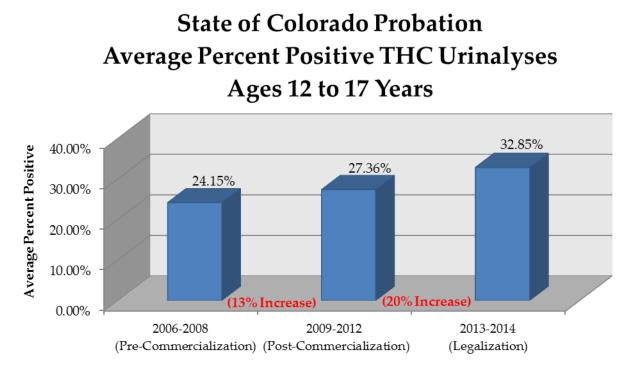
## Percentage of *Total Expulsions* in Colorado from 2004-2014 School Years



SOURCE: Colorado Department of Education, 10-Year Trend Data: State Suspension and Expulsion Incident Rates and Reasons



SOURCE: Colorado Department of Education, 10-Year Trend Data: State Suspension and Expulsion Incident Rates and Reasons



SOURCE: State of Colorado Judicial Branch, Division of Probation Services

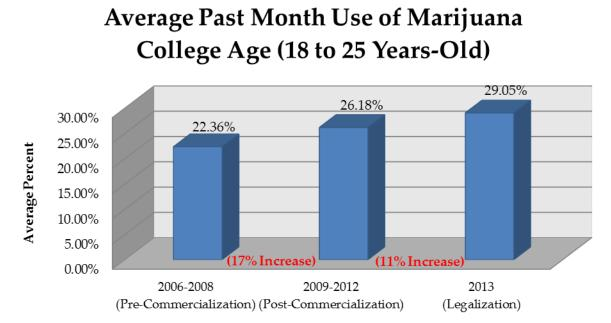
#### THIS PAGE INTENTIONALLY LEFT BLANK

# SECTION 3: Adult Marijuana Use

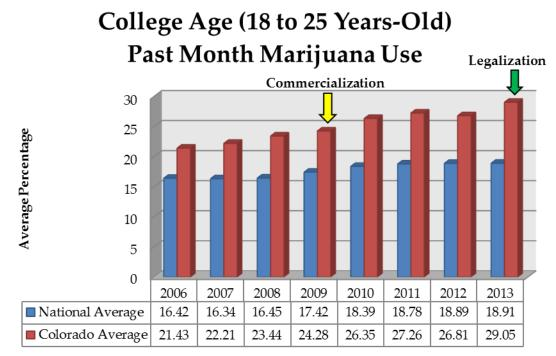
#### Findings (College Age)

- College Age Adults (ages 18 to 25 years) Current Marijuana Use 2013
  - National average <u>18.91</u> percent
  - Colorado average <u>29.05</u> percent
    - Colorado was ranked <u>2<sup>nd</sup></u> in the nation for current marijuana use among college-age adults (<u>53.62</u> percent higher than the national average)
      - In 2006, Colorado was ranked <u>8<sup>th</sup></u> in the nation for current marijuana use among college-age adults
- In just one year when Colorado legalized marijuana (2013), past month marijuana use among college-age (18 to 25 years) use increased <u>8.4</u> percent

#### Data

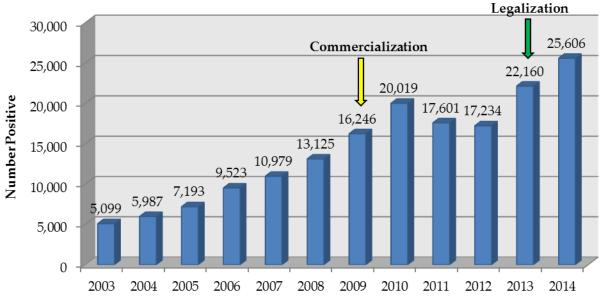


SOURCE: SAMHSA.gov, National Survey on Drug Use and Health, 2006–2013



SOURCE: SAMHSA.gov, National Survey on Drug Use and Health, 2006 - 2013

## State of Colorado Probation Number of Positive THC Urinalyses Ages 18 to 25 Years

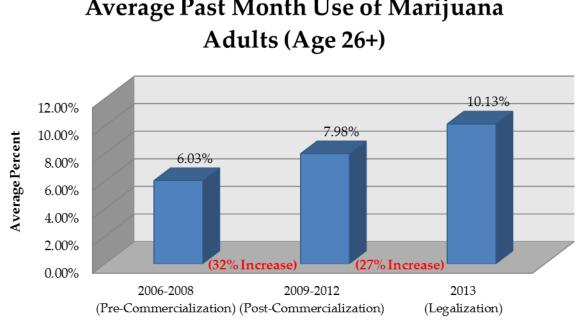


SOURCE: State of Colorado Judicial Branch, Division of Probation Services

#### Findings (Adults)

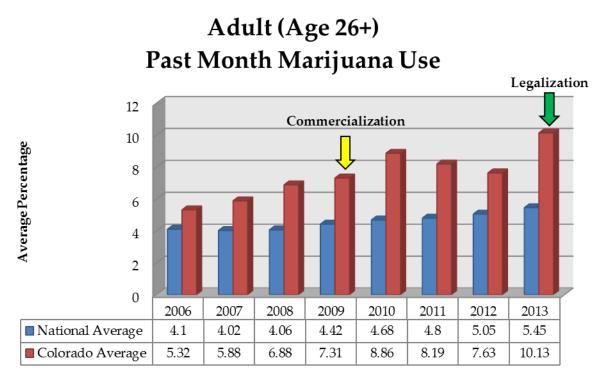
- Adults (ages 26+ years) Current Marijuana Use 2013
  - National average 5.45 percent 0
  - Colorado average = 10.13 percent 0
    - Colorado was ranked 5<sup>th</sup> in the nation for current marijuana use among adults (85.87 percent higher than the national average)
      - In 2006, Colorado was ranked 8th in the nation for current marijuana • use among adults
- In just one year when Colorado legalized marijuana (2013), past month • marijuana use among adults increased 32.8 percent

#### Data



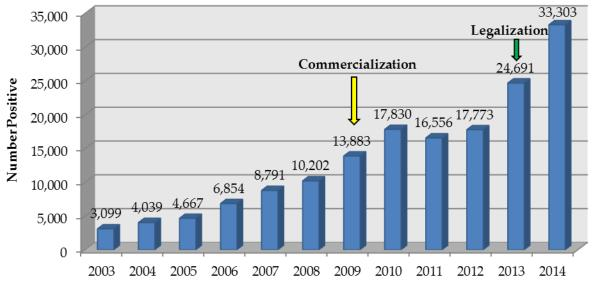
# Average Past Month Use of Marijuana

SOURCE: SAMHSA.gov, National Survey on Drug Use and Health, 2006-2013



SOURCE: SAMHSA.gov, National Survey on Drug Use and Health, 2006-2013

## State of Colorado Probation Number of Positive THC Urinalyses Ages 26+



SOURCE: State of Colorado Judicial Branch, Division of Probation Services

# SECTION 4: Emergency Room and Hospital Marijuana-Related Admissions

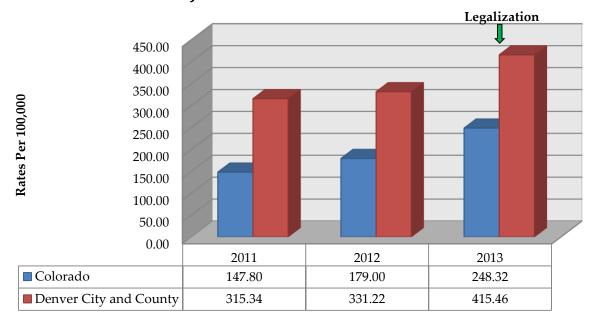
#### **Findings**

- There has been an upward trend of marijuana-related emergency room visits and hospitalizations since medical marijuana was commercialized in 2009.
- There has also been a significant increase in both categories in the first six months of 2014 when retail marijuana businesses began operating.

#### Data

**NOTE:** "MARIJUANA-RELATED" IS ALSO REFERRED TO AS "MARIJUANA MENTIONS." THIS MEANS THE DATA COULD BE OBTAINED FROM LAB TESTS, SELF-ADMITTED OR SOME OTHER FORM OF VALIDATION BY THE PHYSICIAN. THAT DOES NOT NECESSARILY IMPLY MARIJUANA WAS THE CAUSE OF THE EMERGENCY ADMISSION OR HOSPITALIZATION.

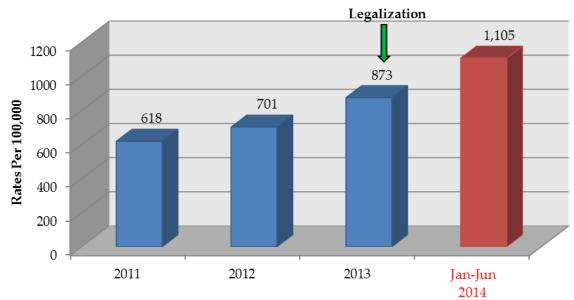
## Emergency Department Rates Per 100,000 Marijuana-Related, 2011-2013



#### NOTE: THE HIGHEST RATES FROM 2011-2013 WERE AMONG YOUNG ADULTS (18-25 YEARS).

#### SOURCE: Denver Office of Drug Strategy, The Denver Drug Strategy Commission, *Proceedings of the Denver* Epidemiology Work Group (DEWG), October 29, 2014

## Rates of Emergency Department (ED) Visits with Possible Marijuana Exposures, Diagnoses, or Billing Codes per 100,000 ED Visits by Year in Colorado

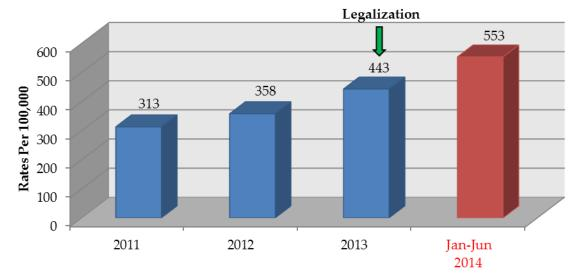


"POSSIBLE MARIJUANA EXPOSURES, DIAGNOSES, OR BILLING CODES IN ANY OF LISTED DIAGNOSIS CODES: THESE DATA WERE CHOSEN TO REPRESENT THE HD AND ED VISITS WHERE <u>MARIJUANA COULD BE A CAUSAL, CONTRIBUTING, OR COEXISTING FACTOR</u> NOTED BY THE PHYSICIAN DURING THE HD OR ED VISIT. FOR THESE DATA, MARIJUANA USE IS NOT NECESSARILY RELATED TO THE UNDERLYING REASON FOR THE HD OR ED VISIT. SOMETIMES THESE DATA ARE REFERRED TO AS HD OR ED VISITS WITH ANY MENTION OF MARIJUANA." -COLORADO DEPARTMENT OF PUBLIC HEALTH AND ENVIRONMENT, MONITORING HEALTH CONCERNS RELATED TO MARIJUANA IN COLORADO: 2014

#### NOTE: DATA NOT AVAILABLE PRE-2011.

SOURCE: Colorado Department of Public Health and Environment, Monitoring Health Concerns Related to Marijuana in Colorado: 2014

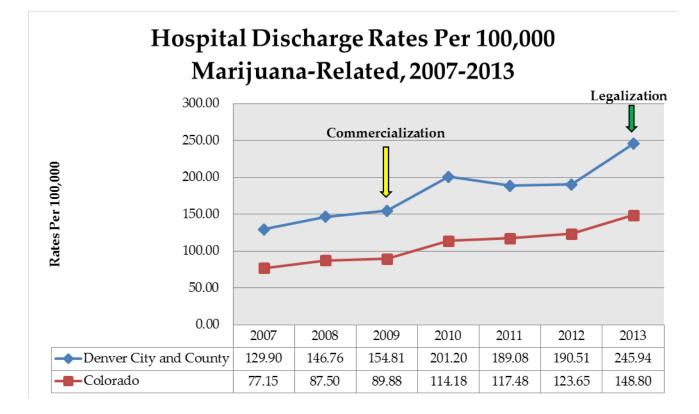
## Rates of Emergency Department (ED) Visits with Possible Marijuana Exposures, Diagnoses, or Billing Codes in the *First Three Diagnosis Codes* per 100,000 ED Visits by Year in Colorado



"POSSIBLE MARIJUANA EXPOSURES, DIAGNOSES, OR BILLING CODES IN THE FIRST THREE DIAGNOSIS CODES: THESE DATA WERE CHOSEN TO REPRESENT THE HD AND ED VISITS WHERE MARIJUANA USE WAS LIKELY A CAUSAL OR STRONG CONTRIBUTING FACTOR TO THE UNDERLYING REASON FOR THE HD AND ED VISIT. THESE DATA CONSISTED OF HD AND ED VISITS CODED WITH DISCHARGE CODES RELATED TO POISONING BY PSYCHODYSLEPTICS OR SEPARATE CODES RELATED TO CANNABIS ABUSE IN THE FIRST THREE DIAGNOSIS CODES WHICH ARE MORE LIKELY TO BE CLINICALLY SIGNIFICANT CODES." - COLORADO DEPARTMENT OF PUBLIC HEALTH AND ENVIRONMENT, MONITORING HEALTH CONCERNS RELATED TO MARIJUANA IN COLORADO: 2014

#### **NOTE:** DATA NOT AVAILABLE PRE-2011.

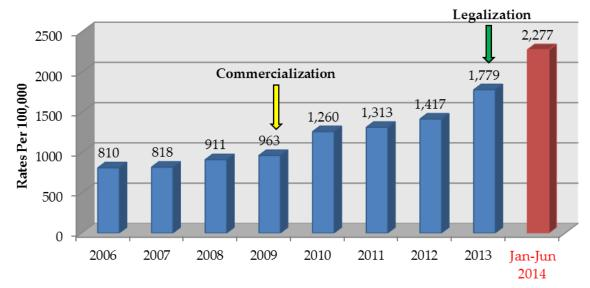
SOURCE: Colorado Department of Public Health and Environment, Monitoring Health Concerns Related to Marijuana in Colorado: 2014



NOTE: THE HIGHEST RATES FROM 2011-2013 WERE AMONG YOUNG ADULTS (18-25 YEARS).

- **SOURCE:** Denver Office of Drug Strategy, The Denver Drug Strategy Commission, *Proceedings of the Denver Epidemiology Work Group (DEWG)*, October 29, 2014
- NOTE: HOSPITAL DISCHARGE DATA REPRESENTS AN INDIVIDUAL'S INPATIENT STAY AT A HOSPITAL REQUIRING, AT MINIMUM, AN OVERNIGHT STAY, AND IS IN REFERENCE TO WHEN THE PATIENT LEAVES THE HOSPITAL. A CODE IS ASSIGNED AS TO WHY THE PATIENT WAS IN THE HOSPITAL, CALLED THE ICD-9 CODE, WHICH IS USED FOR BOTH THE PATIENT'S MEDICAL RECORD AND FOR BILLING PURPOSES.

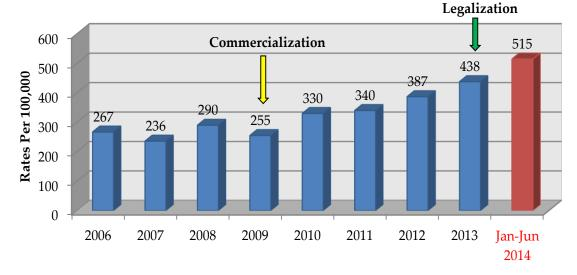
## Rates of Hospitalization (HD) Visits with Possible Marijuana Exposures, Diagnoses, or Billing Codes per 100,000 HD Visits by Year in Colorado



"POSSIBLE MARIJUANA EXPOSURES, DIAGNOSES, OR BILLING CODES IN ANY OF LISTED DIAGNOSIS CODES: THESE DATA WERE CHOSEN TO REPRESENT THE HD AND ED VISITS WHERE <u>MARIJUANA COULD BE A CAUSAL, CONTRIBUTING, OR COEXISTING FACTOR</u> NOTED BY THE PHYSICIAN DURING THE HD OR ED VISIT. FOR THESE DATA, MARIJUANA USE IS NOT NECESSARILY RELATED TO THE UNDERLYING REASON FOR THE HD OR ED VISIT. SOMETIMES THESE DATA ARE REFERRED TO AS HD OR ED VISITS 'WITH ANY MENTION OF MARIJUANA.'" -COLORADO DEPARTMENT OF PUBLIC HEALTH AND ENVIRONMENT, MONITORING HEALTH CONCERNS RELATED TO MARIJUANA IN COLORADO: 2014

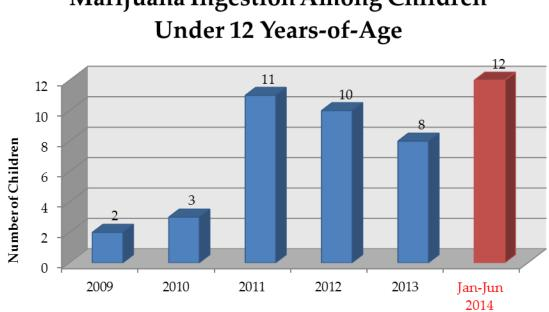
SOURCE: Colorado Department of Public Health and Environment, Monitoring Health Concerns Related to Marijuana in Colorado: 2014

# Rates of Hospitalization (HD) Visits with Possible Marijuana Exposures, Diagnoses, or Billing Codes in the *First Three Diagnosis Codes* per 100,000 HD Visits by Year in Colorado



"POSSIBLE MARIJUANA EXPOSURES, DIAGNOSES, OR BILLING CODES IN THE FIRST THREE DIAGNOSIS CODES: THESE DATA WERE CHOSEN TO REPRESENT THE HD AND ED VISITS WHERE <u>MARIJUANA USE WAS LIKELY A CAUSAL OR STRONG CONTRIBUTING FACTOR</u> TO THE UNDERLYING REASON FOR THE HD AND ED VISIT. THESE DATA CONSISTED OF HD AND ED VISITS CODED WITH DISCHARGE CODES RELATED TO POISONING BY PSYCHODYSLEPTICS OR SEPARATE CODES RELATED TO CANNABIS ABUSE IN THE FIRST THREE DIAGNOSIS CODES WHICH ARE MORE LIKELY TO BE CLINICALLY SIGNIFICANT CODES." - COLORADO DEPARTMENT OF PUBLIC HEALTH AND ENVIRONMENT, MONITORING HEALTH CONCERNS RELATED TO MARIJUANA IN COLORADO: 2014

## SOURCE: Colorado Department of Public Health and Environment, Monitoring Health Concerns Related to Marijuana in Colorado: 2014



# Marijuana Ingestion Among Children

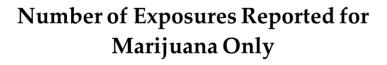
SOURCE: Dr. George Sam Wang, pediatric emergency physician, Children's Hospital Colorado, July 8, 2014

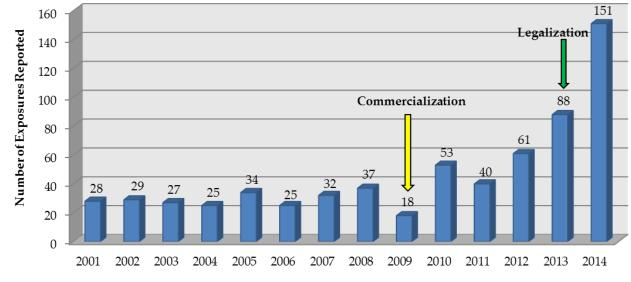
# SECTION 5: Marijuana-Related Exposure

#### Findings

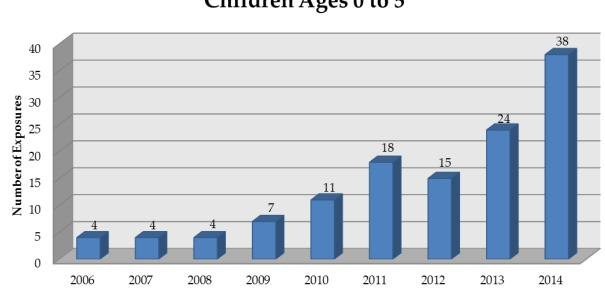
- There has been an upward trend of marijuana-related calls to the Rocky Mountain Poison and Drug Center since medical marijuana was commercialized in 2009.
- In 2014, when marijuana retail businesses began operating, marijuana-related calls increased over 70 percent from 2013.

Data





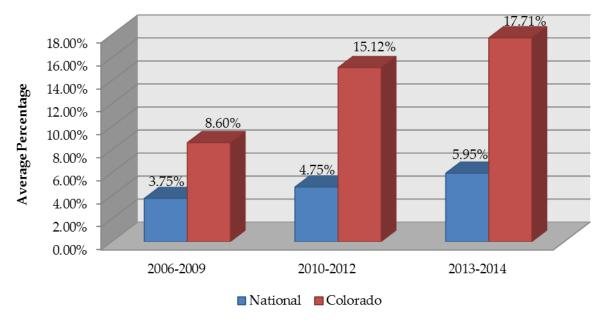
SOURCE: Colorado Department of Public Health and Environment, *Monitoring Health Concerns Related to Marijuana in Colorado:* 2014 via Rocky Mountain Poison and Drug Center



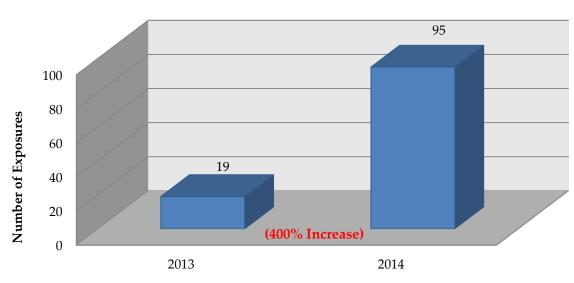
## Marijuana-Related Exposures Children Ages 0 to 5

SOURCE: Rocky Mountain Poison and Drug Center

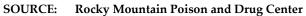
## Average Percent of Marijuana Exposures Ages 0 to 5



SOURCE: Rocky Mountain Poison and Drug Center



## Number of THC Infused Edible Exposures



### THIS PAGE INTENTIONALLY LEFT BLANK

# **SECTION 6:** Treatment

Data

**NOTE:** THE MOST CURRENT DATA IS NOT AVAILABLE. SEE THE LEGALIZATION OF MARIJUANA IN COLORADO: THE IMPACT, VOLUME 2, AUGUST 2014.

#### THIS PAGE INTENTIONALLY LEFT BLANK

# SECTION 7: Diversion of Colorado Marijuana

### Definitions

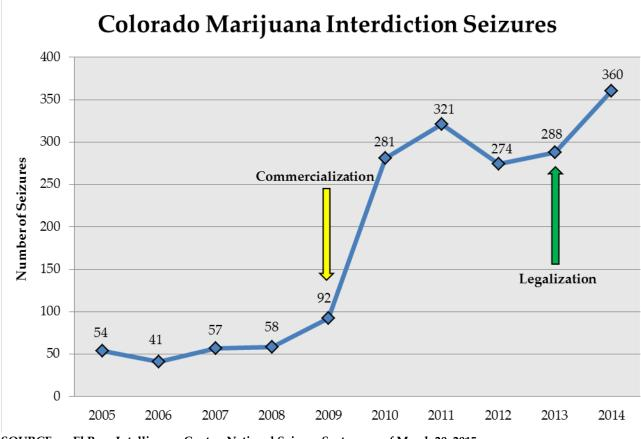
<u>Colorado Marijuana Interdiction Seizures</u>: Incidents where highway or state patrols stopped a driver for a traffic violation and subsequently found Colorado marijuana destined for other parts of the country. These interdiction seizures are reported on a voluntary basis to the National Seizure System (NSS) managed by the El Paso Intelligence Center (EPIC). These are random traffic stops, not investigations, and do not include local police.

NOTE: A 2014 SURVEY OF APPROXIMATELY 100 INTERDICTION EXPERTS ESTIMATE THEY SEIZE 10 PERCENT OR LESS OF WHAT GETS THROUGH UNDETECTED.

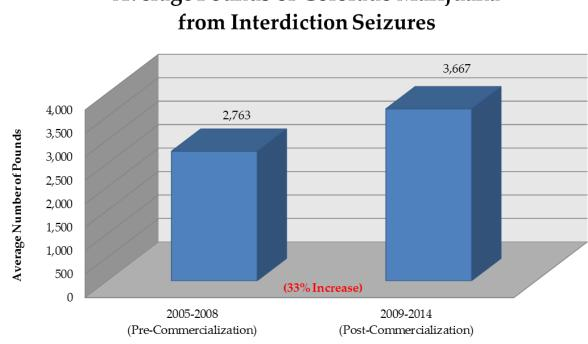
### Findings

- Prior to the commercialization of medical marijuana in 2009, there was a yearly average of 52 interdiction seizures between 2005 and 2008.
- In 2014, there were 360 interdiction seizures of Colorado marijuana destined for other states.
  - This is a 592 percent increase.
- In just one year, 2013 to 2014 when marijuana retail stores began operating, there was a 25 percent increase in the number of interdiction seizures.





SOURCE: El Paso Intelligence Center, National Seizure System, as of March 20, 2015



# Average Pounds of Colorado Marijuana





### States to Which Colorado Marijuana Was Destined (2014) (Total Reported Incidents per State)

SOURCE: El Paso Intelligence Center, National Seizure System, as of March 20, 2015

### Top Three Cities of Marijuana Origin

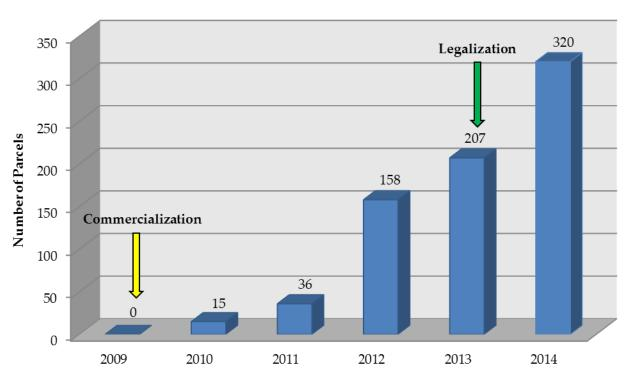
Originating City Rank		Number of Seizures from Originating City	Percentage
1.	Denver	227	63.06%
2.	Yuma	20	5.56%
3.	Colorado Springs	14	3.89%

# **SECTION 8: Diversion by Parcel**

### Findings

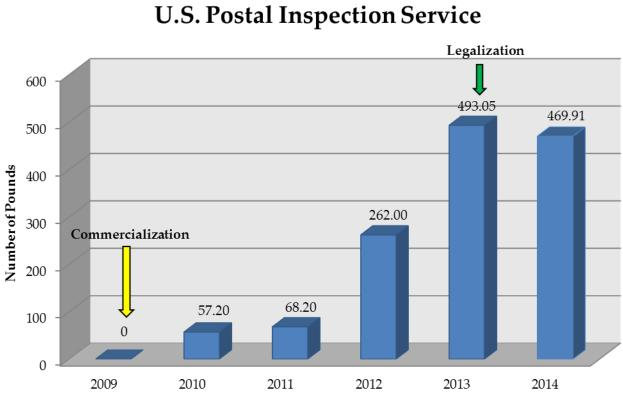
- From 2010 through 2014, the number of parcels with Colorado marijuana destined for other states increased <u>2,033</u> percent.
- In just one year, from 2013 to 2014 when retail marijuana businesses began operating, there was a <u>55</u> percent increase in Colorado marijuana seized in the mail.

Data



## Parcels Containing Marijuana Mailed from Colorado to Another State

SOURCE: United States Postal Inspection Service, Prohibited Mailing of Narcotics, as of January 21, 2015



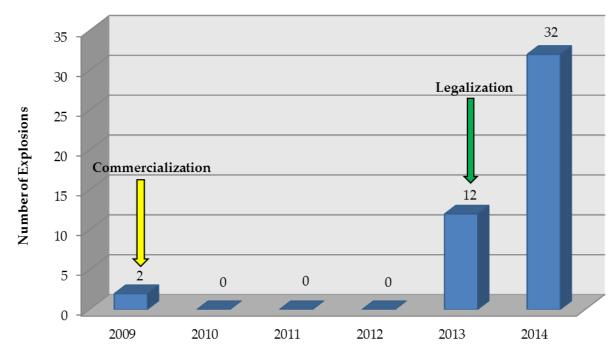
### Pounds of Colorado Marijuana Seized by the U.S. Postal Inspection Service

# **SECTION 9: THC Extraction Labs**

### **Findings**

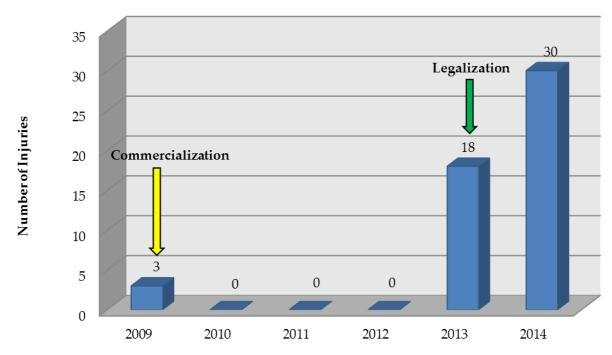
• In one year, from 2013 to 2014 when retail marijuana businesses began operating, there was a 167 percent increase in explosions involving THC extraction labs.

#### Data



### **THC Extraction Lab Explosions**

SOURCE: Rocky Mountain HIDTA, Investigative Support Center



### **THC Extraction Lab Explosion Injuries**

SOURCE: Rocky Mountain HIDTA, Investigative Support Center

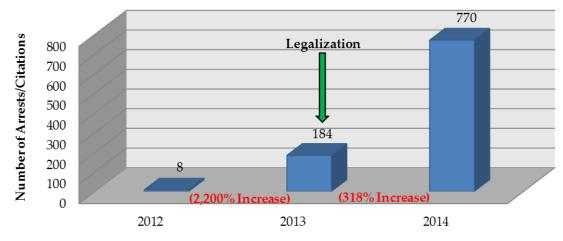
# **SECTION 10: Related Data**

#### Crime

All Reported Crime in Denver						
2012	2013	2014				
43,867 reported crimes	48,147 reported crimes	49,258 reported crimes	5,391 reported crimes increase from 2012 through 2014 (+12.3 percent)			

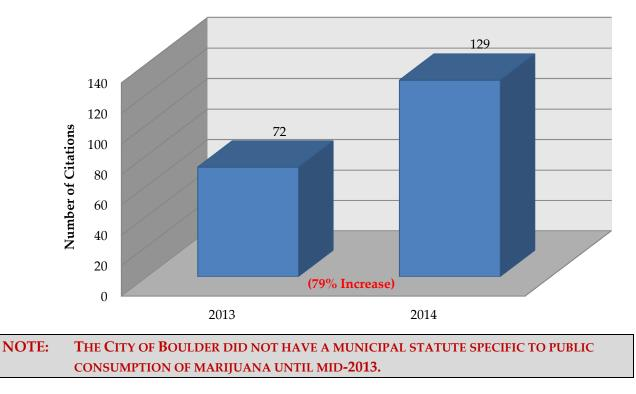
SOURCE: National Incident Based Reporting System definitions in the City and County of Denver, January 9, 2015



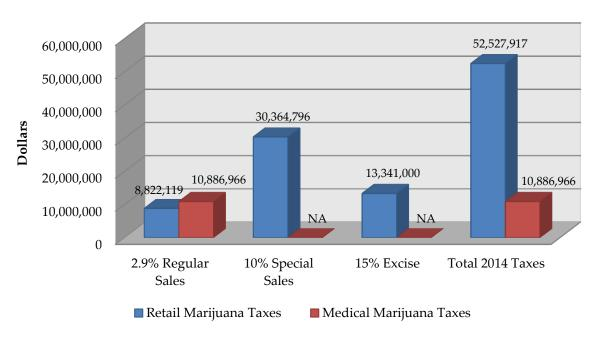


SOURCE: Denver Police Department, Traffic Operations Bureau via Vice/Drug Bureau

## Boulder Police Department Marijuana Public Consumption Citations



SOURCE: Boulder Police Department, Records and Information Services



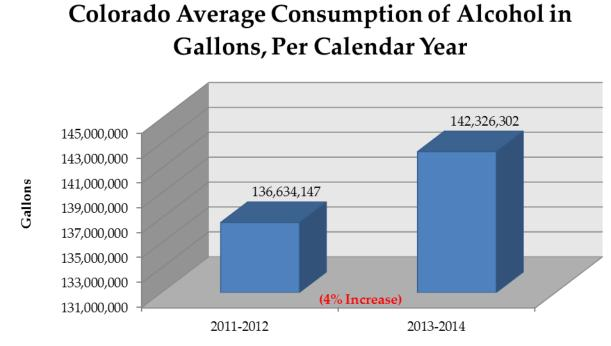
## Total Revenue from Marijuana Taxes, Calendar Year 2014

## NOTE: FIGURES DO NOT INCLUDE ANY CITY TAXES: THE STATE DOES NOT ASSESS OR COLLECT THOSE TAXES.

- NOTE: THE FIRST TWELVE MONTHS OF RETAIL MARIJUANA TAX REVENUE WOULD BE EQUIVALENT TO FOUR-TENTHS OF 1 PERCENT (0.4 %) OF COLORADO'S FY2014 GENERAL FUND REVENUE.
- SOURCE: Colorado Department of Revenue, Monthly Marijuana Taxes, Licenses and Fees Transfers and Distribution

### Marijuana Use and Alcohol Consumption

One argument of those in favor of legalization is that users will switch from alcohol to marijuana, thus reducing consumption. To date, that theory is not supported by the data.



SOURCE: Colorado Department of Revenue, Colorado Liquor Excise Taxes

### Licensed Marijuana Businesses as of January 2015

#### **Medical Marijuana:**<sup>1</sup>

- 505 medical marijuana centers ("dispensaries")
- 748 marijuana cultivation facilities
- 163 infused products (edibles) businesses

#### **Recreational Marijuana:**<sup>1</sup>

- 322 marijuana retail stores
- 397 marijuana cultivation facilities
- 98 infused product (edibles) businesses

#### **Business Comparisons as of January 2015**

#### Colorado:

- 505 medical marijuana centers ("dispensaries")<sup>1</sup>
- 322 recreational marijuana stores<sup>1</sup>
- 405 Starbucks coffee shops<sup>2</sup>
- 227 McDonalds restaurants<sup>3</sup>

#### Denver:

- 198 licensed medical marijuana centers ("dispensaries")<sup>1</sup>
- 117 pharmacies (as of February 12, 2015)<sup>4</sup>

<sup>&</sup>lt;sup>1</sup> Colorado Department of Revenue, Enforcement Division – Marijuana, Annual Update, February 27, 2015

<sup>&</sup>lt;sup>2</sup> Starbucks Coffee Company, Corporate Office Headquarters

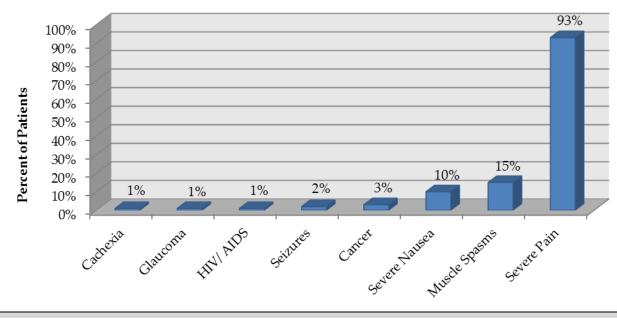
<sup>&</sup>lt;sup>3</sup> McDonalds Corporation, Corporate Office Headquarters

<sup>&</sup>lt;sup>4</sup> Colorado Department of Regulatory Agencies, State Board of Pharmacy

#### Medical Marijuana Registry Identification Cards

- December 31, 2009 41,039
- December 31, 2010 116,198
- December 31, 2011 82,089
- December 31, 2012 108,526
- December 31, 2013 110,979
- December 31, 2014 115,467

## Percent of Medical Marijuana Patients Based on Reporting Condition



**NOTE:** TOTAL DOES NOT EQUAL 100 PERCENT AS SOME PATIENTS REPORT USING MEDICAL MARIJUANA FOR MORE THAN ONE DEBILITATING MEDICAL CONDITION.

SOURCE: Colorado Department of Public Health and Environment, Medical Marijuana Statistics

### Local Response to Medical and Recreational Marijuana in Colorado<sup>5</sup>

- 321 total local jurisdictions
  - 228 (71 percent) prohibit any medical or recreational marijuana businesses
  - 67 (21 percent) allow any medical and recreational marijuana businesses
  - 26 (8 percent) allow either medical or recreational marijuana businesses, not both

### 2014 Reported Sales of Marijuana in Colorado<sup>5</sup>

- 109,578 pounds of medical marijuana flower
- 36,600 pounds of recreational marijuana flower
- 1,964,917 units of medical edible products
- 2,850,733 units of recreational edible products

<sup>&</sup>lt;sup>5</sup> Colorado Department of Revenue, Enforcement Division – Marijuana, Annual Update, February 27, 2015

#### November 2012 Amendment 64 Election Results:

- 54 percent in favor
- 46 percent opposed

### Polling

### September 2014 Suffolk University/USA Today Poll Colorado

- 46 percent continue to support Amendment 64
- 50.2 percent do not agree with Amendment 64 decision

### **October 2014 Gallup Poll**

	Favor Legalized	<b>Oppose Legalized</b>	Unsure
2013	58 percent	39 percent	3 percent
2014	51 percent	47 percent	2 percent

### **October 2014 Pew Research Center Poll**

	Favor Legalized	Oppose Legalized	Unsure
Feb. 2014	54 percent	42 percent	3 percent
Oct. 2014	52 percent	45 percent	3 percent

SOURCE: Polling Report.com

THIS PAGE INTENTIONALLY LEFT BLANK

Rocky Mountain High Intensity Drug Trafficking Area Investigative Support Center Denver, Colorado <u>www.rmhidta.org/reports</u>